

**Oracle Ace Director** 



## www.DanHotka.com, LLC

(c) www.danhotka.com LLC.

Any reproduction or copying of this manual without the express written consent of www.danhotka.com LLC is expressly prohibited.

Limitation on Warranty. THERE ARE NO WARRANTIES, EXPRESS OR IMPLIED, WITH RESPECT THERETO, INCLUDING, WITHOUT LIMITATION, ANY WARRANTIES OF MERCHANTABILITY OR FITNESS FOR A PARTICULAR PURPOSE. PURCHASER SHALL BE SOLELY RESPONSIBLE FOR THE SELECTION, USE, EFFICIENCY AND SUITABILITY OF USE OF INFORMATION CONTAINED HEREIN TO ANY PARTICULAR APPLICATION OR PROBLEM. WWW.DANHOTKA.COM LLC SHALL HAVE NO LIABILITY THEREFOR.

Limitation of Liability. IN NO EVENT SHALL WWW.DANHOTKA.COM LLC BE LIABLE TO YOU FOR ANY DAMAGES, INCLUDING, WITHOUT LIMITATION, ANY DAMAGES RELATINGTO LOSS OF DATA, AND ANY INDIRECT, SPECIAL OR CONSEQUENTIAL DAMAGES OR LOST PROFITS, ARISING OUT OF OR IN ANY WAY RELATED TO YOUR USE OF THE INFORMATION CONTAINED IN THIS MANUAL. IN THE EVENT THAT THE FORGOING IS HELD UNINFORCABLE THE PARTIES AGREE THAT WWW.DANHOTKA.COM LLC'S LIABILITY TO YOU HEREUNDER, IF ANY, SHALL IN NO EVENT EXCEED THE FEE PAID BY THE INJURED PARTY FOR THE MANUAL TO WWW.DANHOTKA.COM. LLC.

Dan Hotka Author/Instructor/Oracle Expert CEO DHotka@Earthlink.net 515 279 3361

www.**DanHotka**.com

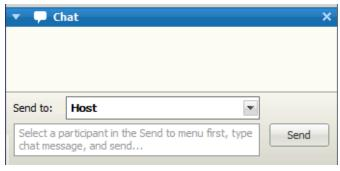
### Webinar Mechanics

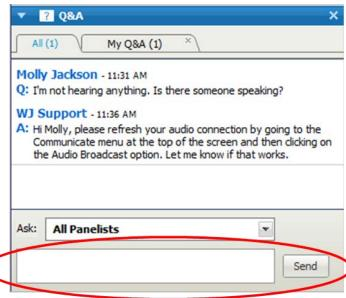


- Submit text questions.
- Q&A addressed at the end of the session. Answers will be posted within two weeks on our new LinkedIn Group, EBS Answers:

http://www.linkedin.com/groups/EBS-Answers-4683349/about

- Everyone will receive an email within 24 hours with a link to view a recorded version of today's session.
- Polling questions will be presented during the session. If you want CPE credit for this webinar, you must answer all of the polling questions.





## Learning Objectives

- Objective 1: Identify the adhoc query functionality, how to build reports and how to export data.
- Objective 2: Show some Tips and Techniques of OBIEE Analytics
- Objective 3: Explain some of the new features in OBIEE11 and how to interface with BI Publisher.

### shed but not Done



#### prentise<sup>®</sup>: Transformation Software for E-Business Suite

Company Overview: Established 2006 • Helene Abrams, CEO

#### eprentise Can...

- Consolidate Multiple EBS Instances
- Change Underlying Structures and Configurations
  - Chart of Accounts, Other Flexfields
  - **Inventory Organizations**
  - Operating Groups, Legal Entities, Ledgers
  - Calendars
  - **Costing Methods**
- Resolve Duplicates, Change Sequences, IDs
- Separate Data

#### ...So Our Customers Can:

- Reduce Operating Costs and Increase **Efficiencies** 
  - **Shared Services**
  - **Data Centers**
- Adapt to Change
  - Align with New Business Initiatives
  - Mergers, Acquisitions, Divestitures
  - Pattern-Based Strategies
    - Make ERP an Adaptive Technology
- Avoid a Reimplementation
- Reduce Complexity and Control Risk
- Improve Business Continuity, Service Quality and Compliance
- Establish Data Quality Standards and a Single Source of Truth



#### **Poll Question**

## Dan is a Training Consultant

#### Dan Hotka

- Oracle ACE Director
  - Oracle ACEs and Oracle ACE Directors known for their strong credentials as Oracle community enthusiasts and advocates, with candidates nominated by anyone in the Oracle Technology and Applications communities.
  - www.oracle.com/technology/community/oracle\_ac e/index.html
- Oracle Authored Expert
  - 34 Years in IT 28 years working with Oracle
  - 12 books hundreds of articles

#### Register for my quarterly Newsletter

- Full of tips and techniques, downloads, book reviews, etc
- DanHotka.Blogspot.com
  - I also blog on TOADWorld.com

#### Training at your Desk!

- Public Web-based training
- Half day lectures with hands-on lab exercises
- Almost like being there!

#### Flat Fee Training for your company:


- 1 Course Fee Price
  - Price includes my portable computer lab!
- On-site or over the Web!
- Portable computer lab

#### Training Courses Include:

- Oracle12 New Features!!!!
- Oracle Advanced PL/SQL
- Oracle SQL Tuning
- TOAD Courses
- APEX Admin, Developers, Installation
- Oracle OBIEE Admin & Queries/Reports
- Discoverer, Intro courses, Cross training!

## Additional Reading

- Oracle BusinessIntelligence 11g
  - By Mark Rittman;
  - www.Amazon.com



# Agenda

#### OBIEE Tips and Techniques

- Accessing the OBIEE Repository
- Building a report
  - Formatting the report
  - Narrative view on the report

Present the report into BI Publisher

- Q & A





#### **Poll Question**



## **OBIEE Tips**

## OBJEE Tips

#### A working OBIEE Environment

- Go to Oracle Technical Network
  - www.Oracle.com/OTN
  - http://www.oracle.com/technetwork/middleware/bifoundation/obiee-samples-167534.html
    - Sample v307 is the BI 11.1.1.7 environment
    - Sample v207 is the BI 11.1.1.6 environment
  - Get the 'Deployment' Guide
    - This has how to access, the various setup demo environments, and more

# OBIEE Tips

#### A working OBIEE Environment

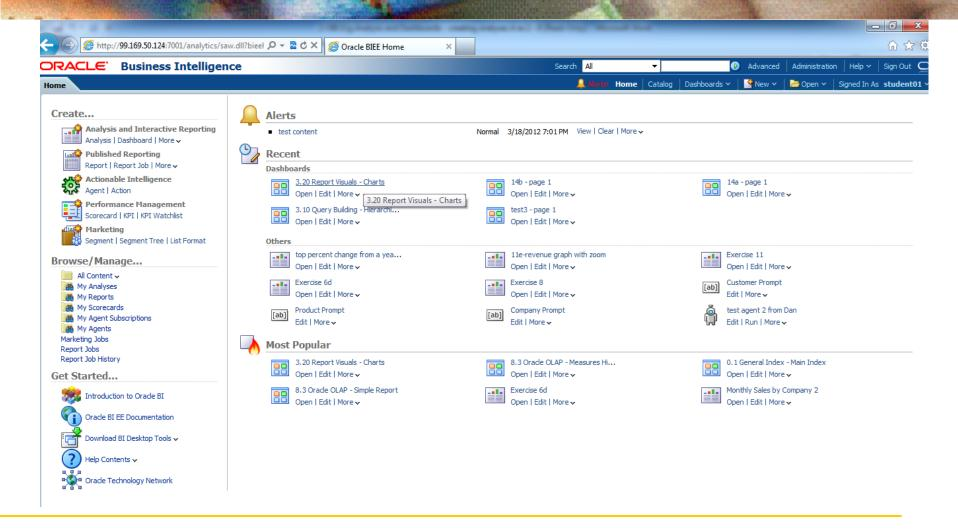
- It takes quite a PC to run this!
  - This unit is a Toshiba P750, Quad Core at 2.20GHz
  - 64 bit Windows 7 Professional
  - 8Gb RAM, 500gb (Fast seek time) Hard drive
- The Sample BI environment runs in VMBox
  - www.oracle.com/technetwork/serverstorage/virtualbox/downloads/index.html
- To get started:
  - http://IPAddr:7001/analytics
    - Login: weblogics
    - Password: Admin123

# EOBIEE Tips

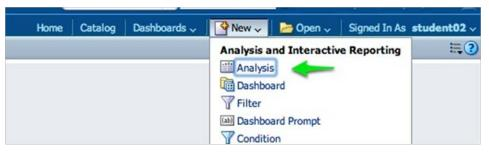
#### Dan will build a report

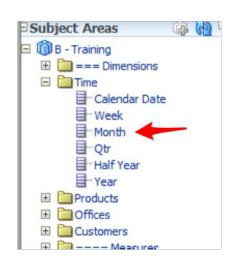
- Add an additional column
- Show the narrative
- Show some tips and techniques
- Present the report in BI Publisher

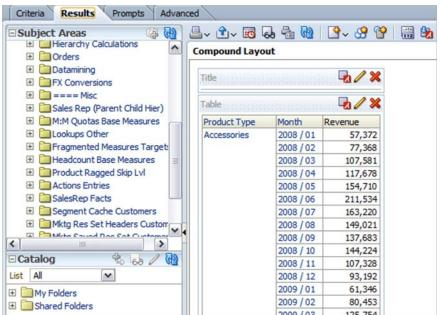
## -OBIEE Tips



## FOBIEE Tips







### Questions and Answers

#### Questions

- How to add a narrative view with each line
  - My suggestion was to simply add another column (as I demonstrated) and use concatenation (||) to paste together column and text as you see fit
- How to move reports from one OBIEE environment to another
  - IF you have the right privledges...from the Catalog view, right lick on the report and choose 'Export Archive'. This will create a file on your work station. On the target system, Click on the Catalog again and choose 'Import Archive'...again...you have to have the right permissions to get this option.

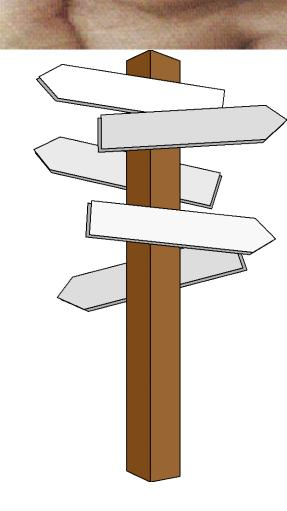


#### **Poll Question**

### What have we learned?

#### OBIEE Tips and Techniques

- Accessing the OBIEE Repository
- Building a report
  - Formatting the report
  - Narrative View on the report
  - Prompts on the report
- Thank you! Keep in touch...



## Thank you!

Answers from this session will be posted on our LinkedIn Group, EBS Answers:

http://www.linkedin.com/groups/EBS-Answers-4683349/about



- One World, One System, A Single Source of Truth -